



Nomura Asset Management U.K. Limited Nomura Asset Management Co., Ltd. Nomura Asset Management Singapore Limited Nomura Asset Management Malaysia Sdn. Bhd. Nomura Islamic Asset Management Malaysia Sdn. Bhd.

Responsible Investing Report

Introduction

Nomura Asset Management is committed to Responsible Investment, being a signatory to the United Nations Principles for Responsible Investment ("UNPRI") since 2011, and has a strong track record of acting in a manner that maximises both the experiences of our clients and the other stakeholders impacted by our investments.

Nomura Asset Management U.K. Limited ("NAM UK") has been integrating Environmental, Social and Governance ("ESG") research (both proprietary internal research and external data providers) into all individual global equity investment committee reviews since 2013. Our engagement activity and ESG research has been published publicly online since 2Q16 in an effort to promote transparency and increase the impact of our activity. Whereas, Nomura Asset Management Malaysia SDN BHD ("NAMM") and Nomura Islamic Asset Management SDN BHD ("NIAM"), as member entities within the NAM group in Malaysia, are also committed to standards encouraged by the UNPRI through its commitment to observe the Malaysian Code of Institutional Investors ("MCII"). Both NAMM and NIAM became signatories of the MCII on 25 April 2017.

The engagement efforts of the NAM UK Fixed Income team have been included within this report since 3Q18, and from 2Q19 has also incorporated the research and engagement processes of Nomura Asset Management Singapore Limited ("NAM SG") and Nomura Asset Management Malaysia SDN BHD. ("NAMM"). Since 1Q20 the Responsible Investment team of Nomura Asset Management Co., Ltd ("NAM Tokyo") have also been contributing a selection of engagements with Japanese companies to the report. Through the collaboration of research efforts across offices and asset classes we believe we can maximise the impact of engagement activity and achieve the best outcomes for all stakeholders.

It is our view that Responsible Investment is best undertaken by taking into consideration the impact of a corporation's existence and the associated investment decisions on all stakeholders, not just ourselves as shareholders and/or bond investors. As responsible investors we must take into account the broader impact of our investment decisions and it is our duty to engage with the businesses we own and/or lend to, and even those we don't, to push for better practices where necessary. Targets for engagement are identified through our ongoing ESG research programme, which takes into consideration the ESG risks within our client portfolios and ongoing evaluation of the impact that our investee companies have on all stakeholders. An assessment is made as to the severity of the engagement topic and the engagement itself is carried out at the appropriate level. Where we feel our engagement activity is not having the desired effect we will escalate our concerns to more senior management or directly to the board. We are proactive with regards to proxy voting as a means to express our views and we actively seek to collaborate with other investors to maximise the impact of our activity.

"NAM Group" "NAM"	These references relate to the whole Nomura Asset Management organisation and will generally be used when referring to matters such as investment philosophy, style, company structure and other policies, which are consistent across the Group.
"Nomura Asset Management Co., Ltd" "NAM Tokyo"	This refers to Nomura Asset Management Co., Ltd., the Head Office of the NAM Group based in Tokyo, Japan.
"NAM UK"	This refers to Nomura Asset Management U.K. Limited, the UK based subsidiary of NAM Tokyo. NAM UK will typically be appointed as investment manager and will retain responsibility for the management, control and servicing of the client portfolio and relationship.
"NAM Singapore" "NAM SG"	This refers to Nomura Asset Management Singapore Limited.
"NAM Malaysia" "NAMM"	This refers to Nomura Asset Management Malaysia SDN BHD.
"NIAM"	This refers to Nomura Islamic Asset Management Malaysia SDN BHD.
"Our" "We"	This refers to the efforts and practices undertaken within the NAM UK, NAM Singapore and NAM Malaysia offices.

Summary

Over the period, 31 companies were reviewed and assigned ESG ratings. Of these, 7 were awarded a rating of 'N' (No Issues), 20 a rating of 'II' (Issues but Improving), 4 a rating of 'INI' (Issues, Not Improving). No companies were deemed Uninvestible. In addition, 30 further companies were engaged with, supplementary to full company reviews, to discuss ESG related gueries that arose over the period. In total we engaged with 53 companies to discuss ESG concerns. Of these engagements 10% were focused on Business Strategy, 24% on Social Impact, 24% on Environment, 15% on Governance, 6% on Financial Strategy and 21% on Dialogue/Disclosure. Of the companies we engaged with, 7 were based in North America, 14 in Europe, 21 in Asia ex Japan and 11 in Japan. Responses were received from 50 companies (94.3% response ratio).

Companies reviewed		Engagements by Region	
No Issues	7	Europe	14
Issues (improving)	20	North America	7
Issues (Not improving)	4	APAC ex Japan	21
Uninvestable	0	Africa	0
Total	31	Japan	11
		Total	53

Engagements

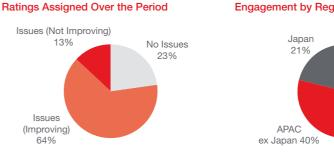
Response Ratio	94%
Engaged with no response	3
Engaged & responded	50
Number of contacts	53

Engagements by Subject

Business Strategy	13
Financial Strategy	8
Governance	21
Environment	33
Social	33
Dialogue/Disclosure	28

Please note 'Engagement by Subject' does not add up to total number of engagements as company engagements can typically include the covering of multiple topics.

Engagement by Region



Engaged and

responded 50

Engagement Over the Period

Engaged with

no response



Soc

24%

Engagement by Type

NOMURA

NOMURA



Bus. Strategy 10% Financial Strategy 6% Governance 15%

Environment 24%

Engagements by Country


Engagements by Country	
Australia	2
Belgium	1
Britain	6
Canada	1
China	3
Denmark	1
France	1
Germany	2
Hong Kong	3
India	1
Indonesia	2
Japan	11
Kenya	0
Malaysia	7
Netherlands	1
New Zealand	0
Norway	0
Philippines	1
Singapore	0
South Korea	0
Spain	0
Sweden	1
Switzerland	1
Taiwan	1
Thailand	1
United States	6
Total	53

Notes from our Responsible Investing Research

Nomura Asset Management's 6 Impact Goals

In 3Q21 we continued to work on progessing towards our 6 Impact Goals focused around the most pressing issues facing our world and where we as investors believe we can have the greatest positive impact. The impact goals are closely aligned with the United Nations Sustainable Development Goals (UN SDGs), and NAM's Global ESG Statement.

As part of our commitment to deeply integrate our 6 Impact Goals into our processes we strive to further increase our engagements with companies on the selected goals and work together towards achieving progress. In 3Q21, 19 of our total engagements were directly aligned to one of the identified impact goals. Of those 12 were related to Mitigating Climate Change, 4 to Mitigate Natural Capital Depletion, 1 to Eliminating Communicable Disease and 2 to Global Access to Basic Financial Services.



Access to Nutrition Initiative (ATNI)

In May 2021, Nomura Asset Management became the first Japanese asset management company to sign the Investor Expectations on Nutrition, Diets and Health developed by Access to Nutrition Initiative (ATNI). As of October 2021, 72 investor signatories with a total of USD 16.5 trillion in AUM have signed up to ATNI's Investor Expectations on Diets, Nutrition and Health.

The Global Index 2021 released by ATNI covers 25 leading food and beverage manufacturers, three of which are Japanese companies. While there has been some progress since the last Global Index 2018, companies still need to enhance their efforts by putting in place even stronger commitments to improving food systems and fighting malnutrition. As part of ATNI's collaborative engagement, Nomura Asset Management is taking on the role of co-lead investor in the engagement with a Japanese food company. We use ATNI's analysis and data to help companies improve their nutritional performance, with discussions focusing on the following seven pillars: governance, products, accessibility, marketing, lifestyles, labelling and engagement. Alongside other asset managers, we utilise the knowledge of our experienced analysts and encourage the company to advance their commitments to tackle various nutrition issues in order to contribute to long-term shareholder value.

On 5th October 2021, we jointly hosted with ATNI "Global Index 2021 Japanese Launch Event", which was an online event to raise awareness of the Tokyo Nutrition for Growth Summit 2021 scheduled to be held in December. Investors, food and beverage companies, industry associations, and ministries of Japan participated in a discussion on the insights from Global Index 2021, nutrition-related efforts for Japanese companies and other nutrition issues. In Japan, engagement on nutrition has not been very active until now, but with the activities of ATNI and the Tokyo Nutrition for Growth Summit, it is expected that the interest of companies and investors will further increase in the future.

More information regarding Access to Nutrition Initiative can be found here: https://accesstonutrition.org/the-foundation/

Responsible Investing Case Study

Inter-company Collaboration

As part of our engagement programme at NAM UK, we attempt to connect companies to encourage sharing of best practices with regards to ESG. It is to be expected that some companies are further along their journey in achieving their ESG goals and we believe it is useful to connect them with others who could benefit from their experience.

We consider companies from various industries in such situations as practices can often be shared regardless of sector, however for companies in the same sector we attempt to ensure there is a low level of overlap in terms of geography or business to encourage free flow of information without the worry of possible future competition. One must also be aware that potential knowledge sharing is predicated on the goodwill of the company and not a given, so creating a relationship with the company is also useful.

As part of our ongoing efforts, we were looking to find a partner for an Asian banking conglomerate who was keen to participate in such an exercise. Our first attempt at connecting the bank with a suitable partner proved unsuccessful due to logistical issues, however during the third quarter of 2021 we successfully found a European bank as a willing participant.

After organising the meeting and introducing the relevant parties, we withdrew from the meeting to further encourage the free flow of information. Topics of discussion included sustainability management, target setting and monitoring and reporting (focus was on how the various divisions report into the group team). The teams also discussed how external and global initiatives such as UN PRI, TCFD reporting and participating in schemes such as the DJ Sustainability Index were included in the company's strategy and targets.

Over the course of the next few months, we will follow up with the respective parties to gain useful feedback for the process and to hopefully also hear news of the benefits from the interaction if any.



ISS Climate Impact Assessment – Aggregate Global Equities Holdings

Nomura Asset Management has contracted Institutional Shareholder Services (ISS) to provide Climate related analysis of our portfolios, based on the stock holdings. This section provides key elements of the analysis done on the aggregated holdings of the portfolios managed by the Global Equity team. It is based on a 99.26% coverage of the underlying holdings by ISS. As of 3Q21, we started using ISS's Fixed Income/Multi Asset model to better align our approach to climate reporting internally, as well as to reflect a more comprehensive carbon emissions ownership structure that incorporates both equity and debt stakeholders.

Portfolio Overview

Comparison of aggregate Global Equity holdings Climate performance relative to the MSCI All Country World Index benchmark as defined by the ISS Climate Impact Assessment.

Disclosure Number/Weight		Emission tCC			ative Emission Expo CO2e/Mio USD Rever		Climate Performance Weighted Avg
	Share of Disclosing Holdings	Scope 1&2	Incl. Scope 3	Relative Carbon Footprint	Carbon Intensity	Weighted Avg Carbon Intensity	Carbon Risk Rating ¹
Portfolio	82.7%/90.5%	149,287	683,853	29.90	98.99	92.73	56
Benchmark	58.7%/81.1%	281,825	1,201,420	56.45	190.95	152.85	52
Net Performance	24 p.p./9.4 p.p.	47%	43.1%	47%	48.2%	39.3%	-

Source: ISS ESG. Note: 1. Carbon Risk Rating data is current as of the date of report generation.

Climate Scenario Analysis

The climate transition will require companies to align themselves with international climate goals and progress on those in the future. The International Energy Agency's (IEA) Sustainable Development Scenario (SDS) is Paris Agreement-aligned and uses 1.8°C with a 66% probability, 1.65°C with a 50% probability and no reliance on global net-negative CO2 emissions. Currently our aggregate portfolio's holdings are aligned with a SDS budget until 2029. To improve the climate profile of our holdings is a key objective for our engagement programme, hence why we included "Mitigate Climate Change" as one of our six Impact Goals and a focus area for ongoing engagement.

Porfolio and Benchmark Comparison to SDS Budget (Red=Overshoot)

	2021	2030	2040	2050
Portfolio	-22.78%	+5.39%	+87.58%	+166.22%
Benchmark	+2.25%	+31.35%	+120.52%	+197.99%
Source: ISS ESG				

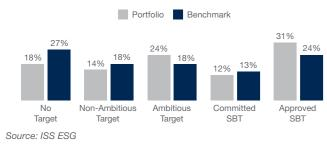
The portfolio exceeds its SDS budget in 2029.

The portfolio is associated with a potential temperature increase of 2.5°C by 2050.

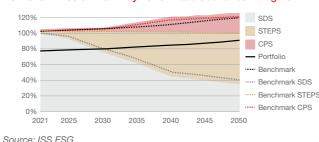
Climate Targets Assessment (% Portfolio Weight)

Currently 82% of our aggregate holdings are committed to align with international climate goals versus 72% for MSCI All Country World Index. Out of our holdings 31% have Approved Science Based Targets (SBT), 12% have Committed SBTs, 24% have set ambitious targets, while the remaining 32% have either non-ambitious or no targets at all.

Climate Targets Assessment (% Portfolio Weight)



Portfolio Emission Pathway vs. Climate Scenarios Budgets





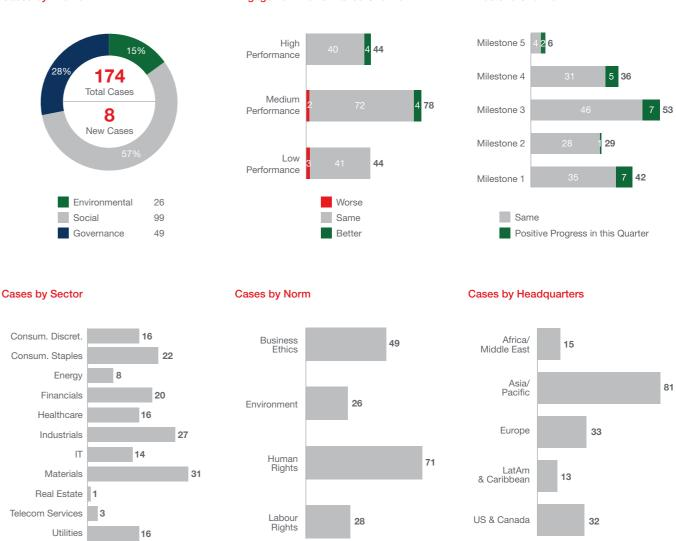
In addition to the extensive ESG research and engagement activity carried out at Nomura Asset Management, the services of Sustainalytics' engagement arm (formerly GES International) are used to maximise our engagement voice and ability to push for better practices and fairer outcomes for all stakeholders. Sustainalytics has over 1000 professional staff with more than half, dedicated to ESG research and 30+ dedicated to engagement, representing €2.5 trillion of assets under engagement globally. We include herein a summary of the engagement activity carried out on behalf of Nomura Asset Management as at September 2021.

Quarterly Statistics

June 2021 – August 2021







NO/MURA



Proxy Voting Record 3Q21

NAM seeks to act in a manner most likely to enhance the economic value of the underlying companies owned on our clients' behalf. We engage with companies based on our "Ideal Form of Business Management of Investee Companies" in order to enhance our mutual understanding and to seek changes in their company practices. NAM employs the services of Institutional Shareholder Services (ISS) to efficiently apply our proxy voting policy to individual proposals. ISS are provided with comprehensive and proprietary guidelines set out in our proxy voting policy. NAM will closely consider the voting agenda of a company that meets certain conditions (including, but not limited to, the violation of any applicable laws, inadequate board composition, and financial strategies that are not deemed to be in the best interests of shareholders, NAM will decide either to vote against or to abstain from voting on the item. Please see the Nomura Asset Management Proxy Voting Policy for full details.

Voting Data

Over the quarter NAM UK, NAMM and NAM SG voted on 1,522 proposals across 66 shareholder meetings and 196 ballots. In total 48.4% of proposals were director related, with a further 17.1% in relation to 'Routine Business' and 13.3% 'Capitalisation'. In total NAM UK, NAMM and NAM SG voted 'With' management on 1,351 (88.8%) proposals and 'Against' management (or 'Withheld' our vote) on 171 (11.2%) proposals. Examples of where we voted against management, or elected to withhold our vote included:

- Voted 'Against' the approval of a proposed investment in wealth management products with self-owned funds at a Chinese Diversified Metals & Mining company as we believe the proposed investment could expose the company to additional and unnecessary risks. Management had recommended a vote 'For' this proposal.
- Voted 'Against' the amendment of the external investment management system at a Chinese Electric Components company. The vote was warranted, given the company failed to disclose sufficient details and the provisions covered under the proposed amendments. Management had recommended a vote 'For' this proposal.

Proposals Voted on in 3Q21

Proposal subject	Count	Proportion of Total Votes
Directorships	737	48.4%
Routine Business	261	17.1%
Capitalisation	202	13.3%
Compensation	176	11.6%
Reorg/M&A	121	8.0%
Antitakeover	2	0.1%
Health/Environment/Social	0	0.0%
Other	23	1.5%
Total	1522	100.0%

Proposals Voted 'Against' Management in 3Q21

Proposal subject	Count	Proportion of Total Votes
Compensation	113	66.1%
Directorships	38	22.2%
Reorg/M&A	16	9.4%
Routine Business	4	2.3%
Health/Environment/Social	0	0.0%
Antitakeover	0	0.0%
Capitalisation	0	0.0%
Other	0	0.0%
Total	171	100.0%

Voting Record vs. Management in 3Q21

	With	Against
Votes	1351	171
Proportion	88.8%	11.2%

Voting Record vs. ISS in 3Q21

	With	Against
Votes	1509	15
Proportion	99.0%	1.0%

Proxy Voting & Engagement Data – Interactive Dashboards

Nomura Asset Management believes in full transparency in its Responsible Investment activities, hence why from 1Q21 we started reporting all proxy voting and engagements data on our website, and no longer in the appendices section of this report. The interactive dashboards on our website allow for flexible analysis of the work we have done across time and by geography, industry, category, UN SDG, our own ESG goals and more.

The full record of Proxy Voting entries can be found here:
https://www.nomura-asset.co.uk/responsible-investment/
proxy-voting/For historical Engagement entries, please refer to:
https://www.nomura-asset.co.uk/responsible-investment/
engagement/







Glossary

AML	Anti Money Laundering
BOC	Board of Commissioners
BOD	Board of Directors
СВ	Convertible bonds
COGS	Cost of Goods Sold
COI	Conflict of Interests
CSR	Corporate Social Responsibility
DTA	Deferred Tax Asset
EBIT	Earnings Before Interest and Tax
EBITDA	Earnings Before Interest, Tax, Depreciation and Amortization
EM	Emerging Markets
EPS	Earnings Per Share
ESG	Environmental, Social, Governance
FCF	Free Cash Flow
GSE	Global Sustainable Equity Fund
KPI	Key Performance Indicator
LTIP	Long Term Incentive Plan
ND	Net Debt
Opex	Operating Expense
PSP	Performance Share Plan
PSU	Performance Share Unit
R&D	Research and Development
RoA	Return on Assets
ROCE	Return on Capital Employed
ROIC	Return on Invested Capital
RSU	Restricted Share Unit
SAR	Stock Appreciation Rights
SH	Shareholder
SOE	State owned Enterprise
STIP	Short Term Incentive Plan
TSR	Total Shareholder Return
UNSDG	UN Sustainable Development Goals
WC	Working capital

About Nomura Asset Management

The Nomura Asset Management Group is a leading global investment manager with over US\$583 billion of assets under management. Headquartered in Tokyo, Nomura has additional investment offices throughout the world including London, Singapore, Malaysia, Hong Kong, Shanghai, Taipei, Frankfurt and New York. With a global workforce of over 1,300 employees it has been operating in Europe for over 30 years.

Today Nomura Asset Management provides its clients with a wide range of innovative investment strategies including global, regional and single country equities, high yield bonds, alternative investments and global fixed income strategies.



fundamental and quantitative research

dedicated professionals committed to Our investment management capability was established in Japan over 50 years ago

Source: Nomura Asset Management as at 30th September 2021

NO/MURA

NO/MURA



staff employed across 14 offices





portfolio managers located strategically around the world



Operating in Europe for over 30 years

DISCLOSURES

This information was prepared by Nomura Asset Management U.K. Limited (NAM UK), Nomura Asset Management Co., Ltd. (NAM Tokyo), Nomura Asset Management Singapore Limited (NAM Singapore), Nomura Asset Management Malaysia SDN BHD (NAMM) and Nomura Islamic Asset Management SDN BHD (NIAM) from sources reasonably believed to be accurate. This document is distributed by Nomura Asset Management Europe KVG mbH – UK Branch, from sources it reasonably believes to be accurate. Nomura Asset Management Europe KVG mbH (NAM EU) is authorised and regulated by the Federal Financial Supervisory Authority (BaFin). Its UK Branch is also authorised and regulated by the Financial Conduct Authority (FCA).

This document is for information purposes only on the general environment of investment conditions and should not be considered as investment advice or a recommendation of any particular security, strategy or investment product. This report may not be relied upon by any person in any jurisdiction where unlawful or unauthorised. As with any forms of investment, they carry risks and this material does not have regard to the specific objectives, financial situation or needs of the recipient. Unless otherwise stated, all statements, figures, graphs and other information included guarantee its accuracy or completeness. The contents are not intended in any way to indicate or guarantee future investment results as the value of investments may go down as well as up. Values may also be affected by exchange rate movements and investors may not get back the full amount originally invested. Further, this report is not intended as a solicitation, or recommendation in order to form your own assessment and judgment and, to make an investment decision. To the extent permitted by law, NAM UK, NAM Tokyo, NAM EU, NAM EU – UK Branch, NAM Singapore, NAMM and NIAM do not accept liability for any statement, opinion, information or matter (express or implied) arising out of, contained in or derived from, or any omission from this document, whether negligent or otherwise. This report may not be reproduced, distributed or published by any recipient without the written permission of NAM UK.

The fund is a sub-fund of Nomura Funds Ireland plc, which is authorised by the Central Bank of Ireland as an open-ended umbrella investment company with variable capital and segregated liability between its sub-funds, established as an undertaking for Collective Investment in Transferable Securities under the European Communities (Undertakings for Collective Investment in Transferable Securities) Regulations 2011. The UCITS fund is not intended for distribution to or use by any person or entity in any jurisdiction or country where such distribution or use would be contrary to law or regulation.

The prospectus, key investor information document (KIID) and other fund related materials are available on the Nomura Asset Management U.K. Ltd. website at https://www.nomura-asset.co.uk/ fund-documents/ Nomura Asset Management U.K. Ltd. is authorised and regulated by the Financial Conduct Authority.

This is a marketing communication. Please refer to the prospectus and to the KIID before making any final investment decisions. The prospectus, key investor information document (KIID) and other fund related materials are available in English and, for the KIID, in the official language of the countries in which the fund is available for distribution on the Nomura Asset Management U.K. Ltd. website at https://www.nomura-asset.co.uk/fund-documents/

Nomura Asset Management U.K. Ltd. is authorised and regulated by the Financial Conduct Authority. Nomura Asset Management Europe KVG mbH is authorised and regulated by the Federal Financial Supervisory Authority (BaFin). Its UK Branch is also authorised and regulated by the Financial Conduct Authority (FCA).

A summary of investor rights in English and information on collective redress mechanisms are available at https://www.nomura-asset.co.uk/download/funds/how-to-invest/Summary_of_ investor_rights.pdf. Nomura Asset Management U.K. Limited may at any time decide to terminate arrangements it may have made for the marketing of units of a fund in a member state other than its home member state.

NAM UK

NAM UK is authorised and regulated by the Financial Conduct Authority.

Nomura Asset Management Co., Ltd. (NAM Tokyo)

Nomura Asset Management Co., Ltd. is regulated by Financial Services Agency. Director of Kanto Local Finance Bureau (Financial Instruments Firms) No.373

Membership: The Investment Trusts Association, Japan / Japan Investment Advisers Association/ Type II Financial Instruments Firms Association

The information on this report is for reference purposes only and does not constitute an offer to sell or the solicitation of an offer to buy securities by Nomura Asset Management Co., Ltd. to any person.

NAM Singapore

NAM Singapore is regulated by the Monetary Authority of Singapore (MAS).

NAM Singapore provided services only to accredited investors and institutional investors as defined under the Securities and Futures Act, Chapter 289 of Singapore (the "SFA") and are not available to other classes of investors, who should not rely on this communication. We hereby notify that NAM Singapore is exempt from complying with certain requirements under the Financial Advisers Act, Chapter 110 of Singapore (the "FAA") and the relevant FAA regulations, notices and guidelines, as well as certain requirements under the SFA and the relevant SFA regulations, notices and guidelines issued by the MAS in respect of the regulated activities which we may provide to you, as you are classified as a certain class of investor under the laws and regulations in Singapore.

NAM Malaysia (NAMM), Nomura Islamic Asset Management (NIAM)

NAMM and NIAM are regulated by the Securities Commission Malaysia

Both NAMM and NIAM are signatories of the Malaysian Code of Institutional Investors (MCII), which was jointly launched by the Securities Commission Malaysia and the Minority Shareholders Watch Group on 27 June 2014.

- For more information with regards to NAMM and NIAM's Responsible Investment policies and its responsible investment activities carried in Malaysia, please vis
- 1. NAMM: https://www.nomura-asset.com.my/nomura-asset-management-malaysia/namm-s-investment-solutions/responsible-investment
- 2. NIAM: https://www.nomura-asset.com.my/nomura-islamic-asset-management/niam-s-investment-solutions/responsible-investment

Nomura Asset Management Malaysia Sdn.Bhd.

Suite 12.2, Level 12, Menara IMC No. 8 Jalan Sultan Ismail 50250 Kuala Lumpur, Malaysia Contact Email: namm@nomura-asset.com.my General Line: +603 2027 6688 Fax: +603 2027 6624 Nomura Islamic Asset Management Sdn.Bhd. Suite 12.3, Level 12, Menara IMC No. 8 Jalan Sultan Ismail 50250 Kuala Lumpur, Malaysia Contact Email: niam@nomura-asset.com.my General Line: +603 2027 6668 Fax: +603 2027 6612

Nomura Asset Management Co., Ltd. is regulated by Financial Services Agency Director of Kanto Local Finance Bureau (Financial Instruments Firms) No.373

Membership: The Investment Trusts Association, Japan/Japan Investment Advisers Association/ Type II Financial Instruments Firms Association

SFDR Disclosure

The EU Sustainable Finance Disclosure Regulation ("SFDR") requires investment firms to formalise how sustainability is integrated into their business and processes, and to make new public and client-facing disclosures on sustainability matters. The aforementioned disclosures relating to Nomura Asset Management U.K. Limited are published on our website at https://www.nomura-asset.co.uk/responsible-investment/.

NOMURA

Nomura Asset Management U.K. Ltd. 1 Angel Lane London EC4R 3AB +44 (0) 20 7521 2000 Daniela Dorelova

Nomura Asset Management U.K. Ltd. daniela.dorelova@nomura-asset.co.uk +44 (0) 20 7521 2148 Alex Rowe, CFA Nomura Asset Management U.K. Ltd. alex.rowe@nomura-asset.co.uk +44 (0) 20 7521 1059

Copyright © 2021 Nomura

This document is the sole property of Nomura. No part of this document may be reproduced in any form or by any means – electronic, mechanical, photocopying, recording or otherwise – without the prior written permission of Nomura.